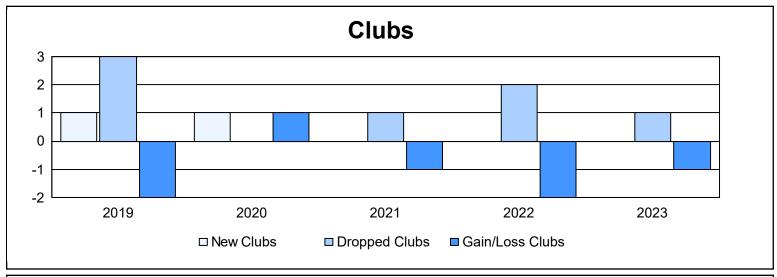
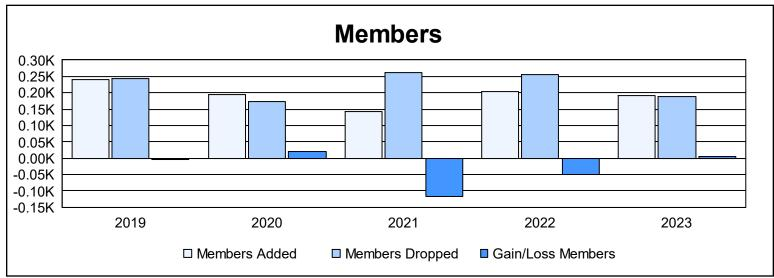
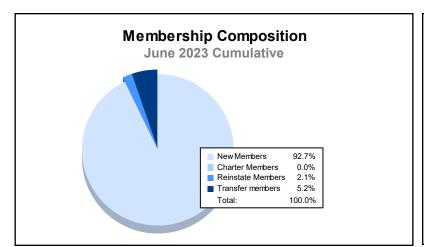
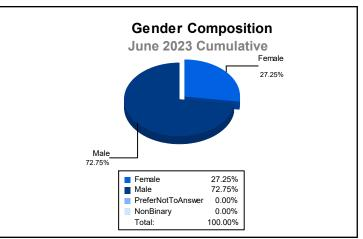
District 2 S1 As of June 2023 Cumulative

Year	New Clubs	Dropped Clubs	Gain/ Loss Clubs	New Members	Charter Members	Reinstate Members	Transfer Members	Total Member Added	Total Members Dropped	Gain/ Loss Members
2018-2019	1	3	-2	172	54	4	9	239	244	-5
2019-2020	1	0	1	159	23	8	3	193	173	20
2020-2021	0	1	-1	122	7	8	6	143	261	-118
2021-2022	0	2	-2	194	0	6	5	205	256	-51
2022-2023	0	1	-1	177	0	4	10	191	187	4
Average	0	1	-1	165	17	6	7	194	224	-30









MBR0065 Page 2 of 2 2/9/2024 1:25:08PM